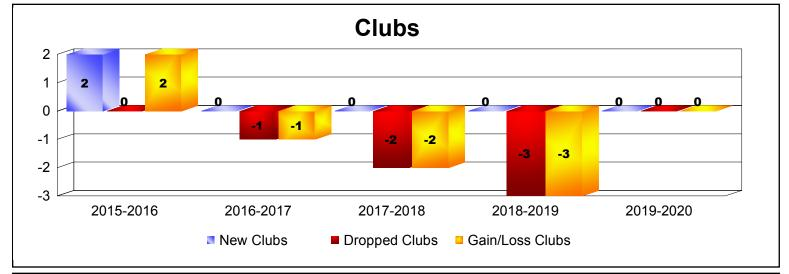
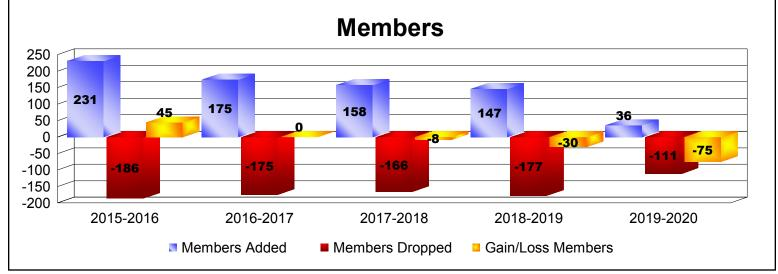
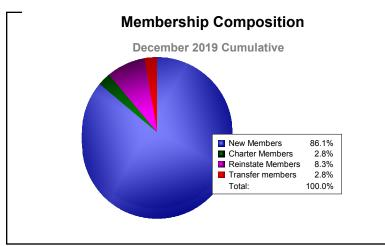
District LD 6

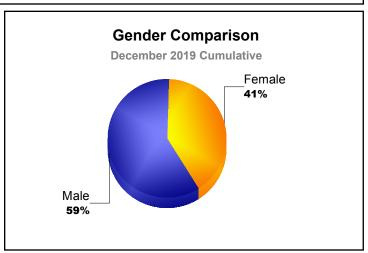
As of December 2019 Cumulative

Year	New Clubs	Dropped Clubs	Gain/ Loss Clubs	New Members	Charter Members	Reinstate Members	Transfer Members	Total Member Added	Total Members Dropped	Gain/ Loss Members
2015-2016	2	0	2	138	80	9	4	231	-186	45
2016-2017	0	-1	-1	170	1	3	1	175	-175	0
2017-2018	0	-2	-2	144	2	10	2	158	-166	-8
2018-2019	0	-3	-3	124	12	7	4	147	-177	-30
2019-2020	0	0	0	31	1	3	1	36	-111	-75
Average	0	-1	-1	121	19	6	2	149	-163	-14









MBR0065 Page 1 of 1 1/6/2020 4:35:54AM